
PRayer Wheel

PRAY FOR OTHERS TO LEARN ABOUT JESUS' LOVE FOR THEM AND HIS GIFT OF SALVATION!




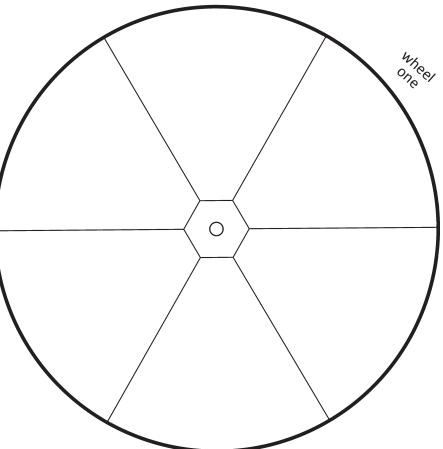
"PRayer wheel" instructions:

1. CUT OUT THE FRONT AND BACK SECTIONS OF THE "PRAYER WHEEL" ENVELOPE. CUT ALONG THE LINES OF THE CROSS WITHIN EACH CIRCLE. FOLD THE TABS AND GLUE THE FRONT PART ON TOP OF THE BACK.

2. CUT OUT WHEEL ONE AND THE SMALL CIRCLE IN THE MIDDLE. PLACE THE WHEEL INSIDE THE ENVELOPE, AND INSERT A PAPER FASTENER INSIDE THE HOLE FROM THE FRONT ALL THE WAY THROUGH THE WHEEL AND OUT THE BACK. FOLD THE ARMS OF THE PAPER FASTENER LOOSELY SO THE WHEEL CAN TURN FREELY.

3. TURN THE WHEEL. PRAY THAT SOMEONE LIKE THE PERSON IN THE ILLUSTRATION (THAT APPEARS IN THE FRAME) WILL LEARN ABOUT JESUS AND HIS GIFT OF SALVATION.





DRAW PICTURES OF OTHERS YOU CAN PRAY FOR (TO LEARN OF JESUS' LOVE AND CARE, OR PRAYERS IN GENERAL), POSITIONING THE PEOPLE WITH THEIR FEET NEAR THE CENTER AND THEIR HEADS NEAR THE OUTSIDE OF THE CIRCLE (AS WITH WHEEL ONE). WHEEL ONE AND TWO CAN BE INTERCHANGED. (COPY THIS PAGE AND PREPARE MORE WHEELS WITH PICTURES OF PEOPLE TO PRAY FOR. YOU CAN ALSO USE PHOTOS OF PEOPLE IN PLACE OF DRAWINGS.)

S&S link: Christian Life and Faith: A Personal Connection with Jesus: Prayer-1g Concept and illustrations by Didier Martin. Design by Stefan Merour.
Published by My Wonder Studio. Copyright © 2014 by The Family International